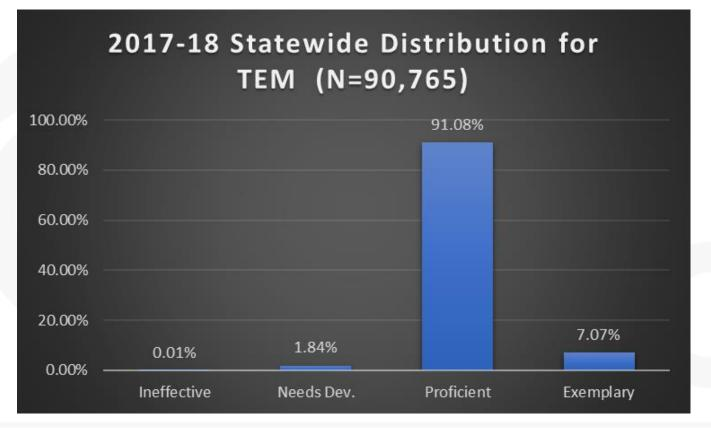


2017-2018 Statewide Distribution Results for Components of TKES and LKES





Richard Woods, Georgia's School Superintendent "Educating Georgia's Future" gadoe.org




	Ineffective	Needs Dev.	Proficient	Exemplary
2017-18 Statewide Distribution for	art	m e r	10 11	E 0 I
TEM (N=90,765)	7 (0.01%)	1,672 (1.84%)	82,669 (91.08%)	6,417 (7.07%)

2/19/2019

TKES



Richard Woods, Georgia's School Superintendent "Educating Georgia's Future" gadoe.org



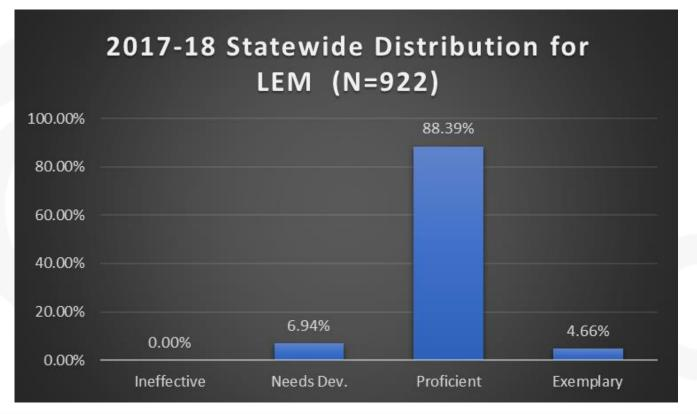
	Level I	Level II	Level III	Level IV
TAPS (N=112,811)	48 (0.04%)	1,862 (1.65%)	103,384 (91.64%)	7,517 (6.66%)
Professional Growth (N=111,669)	157 (0.14%)	1,977 (1.77%)	101,946 (91.29%)	7,589 (6.80%)
Student Growth-SGP (N=33,952) *	537 (1.58%)	4,168 (12.28%)	27,390 (80.67%)	1,857 (5.47%)
Student Growth-NonSGP (N=65,291) *	856 (1.31%)	5,950 (9.11%)	54,515 (83.50%)	3,970 (6.08%)

Note: * lagging data (based on test results in 2017)





Richard Woods, Georgia's School Superintendent "Educating Georgia's Future" gadoe.org



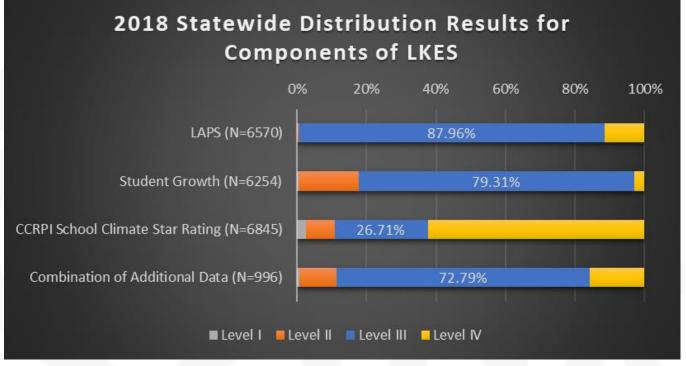
	Ineffective	Needs Dev.	Proficient	Exemplary
2017-18 Statewide Distribution				
for LEM (N=922)	0 (0.00%)	64 (6.94%)	815 (88.39%)	43 (4.66%)

2/19/2019 4

LKES



Richard Woods,
Georgia's School Superintendent
"Educating Georgia's Future"
gadoe.org



	Level I	Level II	Level III	Level IV
LAPS (N=6570)	0 (0.00%)	36 (0.55%)	5,779 (87.96%)	755 (11.49%)
Student Growth (N=6254) *	33 (0.53%)	1,079 (17.25%)	4,960 (79.31%)	182 (2.91%)
CCRPI School Climate Star Rating (N=6845) *	171 (2.50%)	575 (8.40%)	1,828 (26.71%)	4,271 (62.40%)
Combination of Additional Data (N=996) *	7 (0.70%)	107 (10.74%)	725 (72.79%)	157 (15.76%)

Note: * lagging data (based on test and survey results in 2017)